

Freedom to be themselves

The ResMed AirFit N30i and AirFit P30i give your patients the freedom to sleep in many positions and be close to their bed partner.

The discreet, minimalist design of both masks feature a convenient top-of-the-head tube design and self-adjusting SpringFit frame for a stable fit that lasts all night.¹

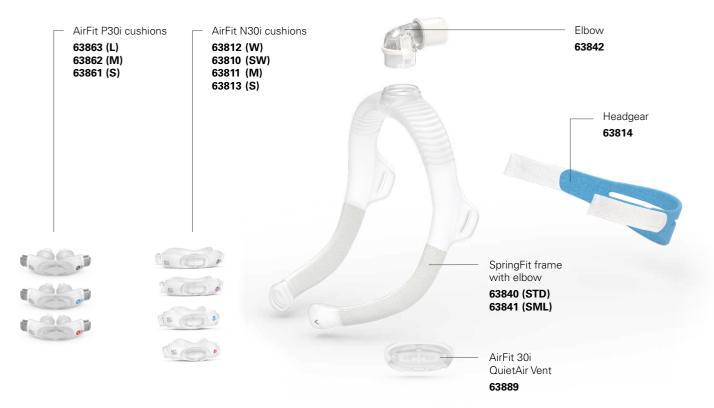




Streamline your business

The AirFit N30i and AirFit P30i both have a streamlined setup, designed to minimise fitting time and stock management. There are only two frame sizes that aim to deliver a good fit for the vast majority of patients, and the modular design of the AirFit N30i and AirFit P30i cushions means each size cushion for both masks can easily click into the same SpringFit frame. Simplify your logistics and help your patients feel comfortable and cared for.

AirFit N30i and AirFit P30i components



Product codes

		ANZ
	AirFit N30i Starter Pack: Small Includes: AirFit 30i small frame and headgear Cushions: S, M, SW	63859
	AirFit N30i Starter Pack: Standard Includes: AirFit 30i standard frame and headgear Cushions: S, M, SW	63858
	AirFit P30i Starter Pack: Small Includes: AirFit 30i small frame and headgear Cushions: S, M	63876
•••••	AirFit P30i Starter Pack: Standard	•••••••••••••••••••••••••••••••••••••••

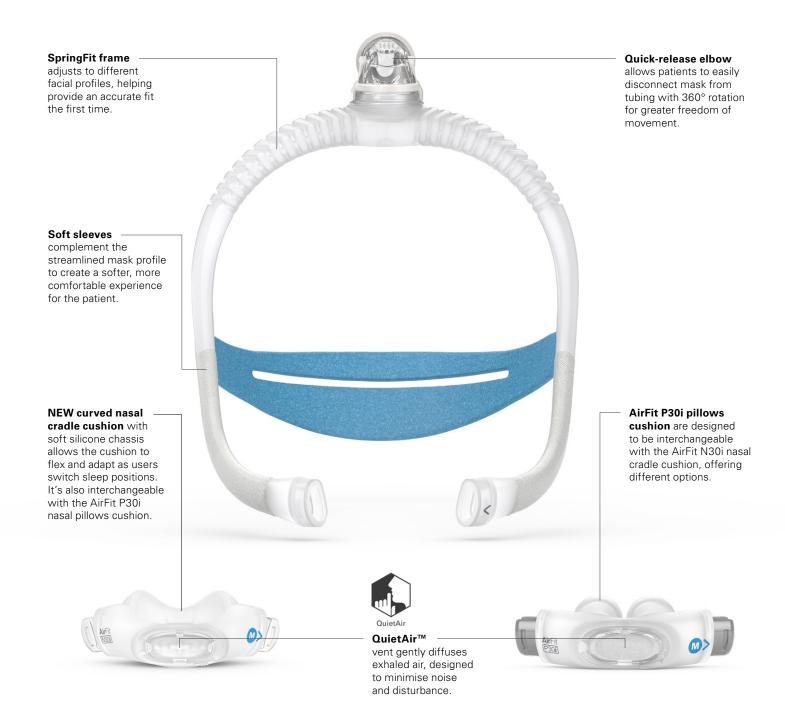
Includes: AirFit 30i standard frame and headgear 63875

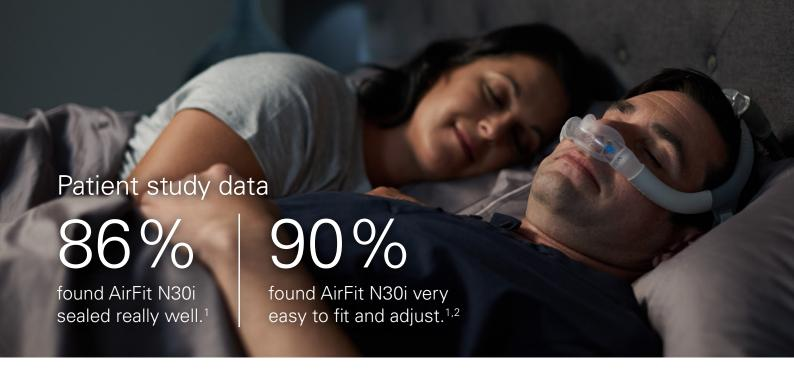
Cushions: S, M, L

Respond to your patients wants and needs

The tube-up design of the AirFitN30i and AirFit P30i was developed to be adaptive for active sleepers.

Both masks have been designed to let your patients sleep in many positions without compromising seal or comfort. The carefully engineered SpringFit frame, cushions and top-of-the-head design keep pace with every twist and turn. If they get up during the night, the quick-release elbow helps to keep life simple.

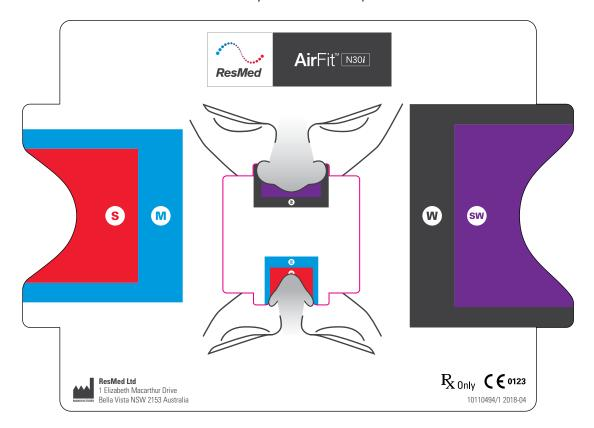




Sizing tips

AirFit N30i has four interchangeable cushion sizes - small, medium, small wide and wide.

We recommend that you refer to the mask fitting template, included in each Starter Pack, to gauge which size is the most suitable for your individual patients.



AirFit P30i has three interchangeable cushion sizes - small, medium and large.

We recommend patients try each size pillows cushion to determine which is most comfortable.







Nasal cradle mask

Nasal pillows mask

Fitting guide for AirFit N30i and AirFit P30i



• Pull the frame and headgear over your head until the elbow is positioned on top and the headgear is behind your head.



- Place the cushion under your nose
- For the AirFit P30i mask, align the pillows into your nostrils.



• Tighten or loosen the headgear until the cushion fits comfortably under your nose.



• Squeeze the side buttons on the elbow and detach from the frame.



• Connect the air tubing from your device to the elbow.



- Reattach the elbow to the frame.
- The mask is now ready to use.

Refer to the user guide for further instructions.





Additional options

- For patients with longer hair, we recommend feeding their hair through the back of the headgear. If tied in a pony tail, it should sit high enough to fit comfortably through the back of the headgear.
- Refer to the user guide for further instructions and complete labeling information including indications, contraindications, warnings and precautions.

AirFit[™] N30*i* **Air**Fit[™] P30*i*

This is for them.

